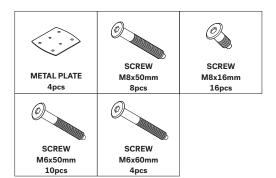
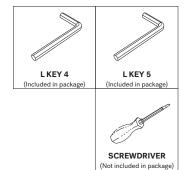


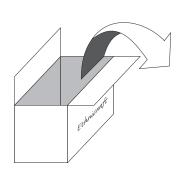
### **55013 OAK GEOMETRIC DINING TABLE** ASSEMBLY INSTRUCTIONS FOR DINING TABLE INSTALLATION

### **HARDWARE ENCLOSED**



### **TOOLS**



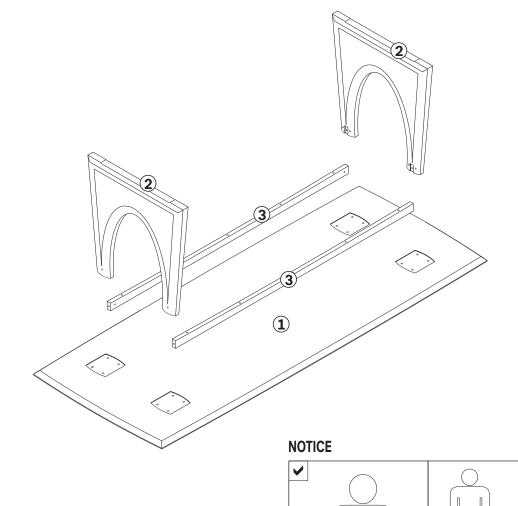


### **IN YOUR PACKAGE:**

ASSEMBLY INSTRUCTIONS HARDWARE (AS LISTED ABOVE)

### **PARTS TO BE INSTALLED**

- 1. TABLE TOP 1pc
- 2. LEGS 2pcs
- 3. APRONS 2pcs



### **SYMBOLS**



DIRECTION



NUMBER OF PERSONS NEEDED





USE L KEY TO TIGHTEN

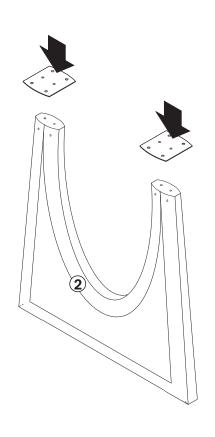


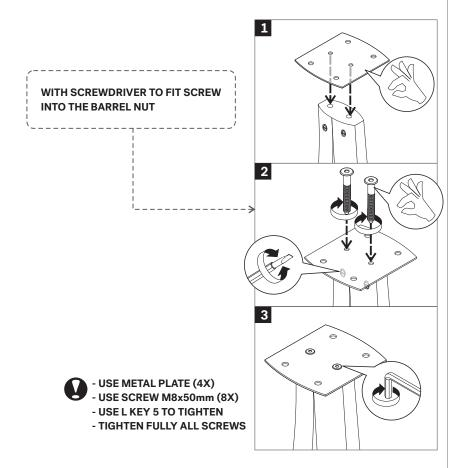
TO TIGHTEN

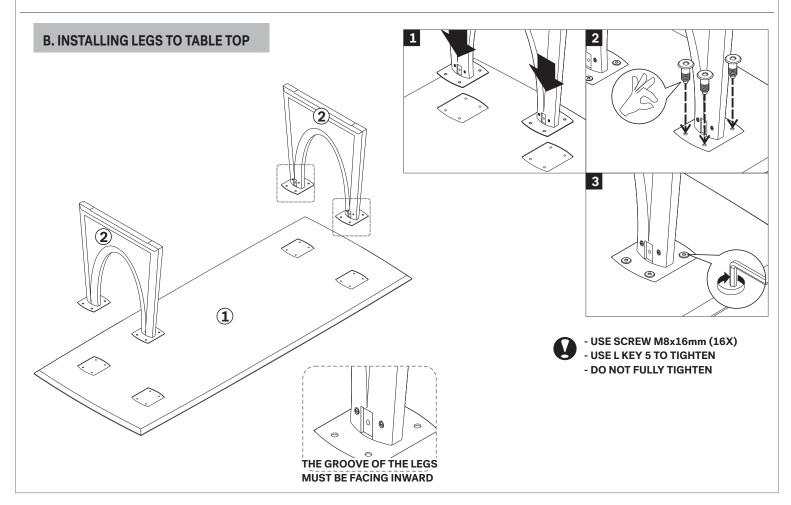
# Ethnicraft

## 55013 OAK GEOMETRIC DINING TABLE ASSEMBLY INSTRUCTIONS FOR DINING TABLE INSTALLATION

### A. INSTALLING METAL PLATE TO THE LEGS







## Ethnicraft

### 55013 OAK GEOMETRIC DINING TABLE ASSEMBLY INSTRUCTIONS FOR DINING TABLE INSTALLATION

